

œno concept

WINE-MAKING PROCESS DESIGNER & INTEGRATOR

GYROPALETTE[®] RANGE

Quadra Gyropalette®



RIDDLING CAPACITY :

100 000 to 130 000

standard 75 cl bottle per year.

STRONG POINTS



Compatible with all TSR® riddling containers and boxes.



Modular machine & compatible with the Vertical Duo.



The cradles are articulated at the ends without a central support.



Made in France

CHARACTERISTICS

SOLID

Chassis and cages made of hot galvanised steel, high quality electrical and mechanical components, resistance to cellar humidity, limited maintenance.

PRODUCTIVE

2 cradles with 2 independently rotating cages (per 1/16 turn). 4 cages mounted on 4 large diameter ball bearing supported, orientiation crown rotated by 4 sealed electric gear motors.

PRECISION

Inclining to a precise degree by a very robust system, screw-nut motorised system common to the cradles which are linked by small rods.

LOW CONSUMPTION

Very good mechanical efficiency of the rotating and tilting movements : 5 x 0,37 kW motors.

EQUIPMENT OPTIONS

6

Cages

Choose the cages adapted to your cellar and your process (open, door or automatic cage).

11

Vibration

The vibration option allows to optimize your riddling cycle with a benefit effect in the evolution of the deposit located in the bottle.

•

Installation

Possibility to install several Gyropalette® Quadra side by side or back to back.

CONTROL

The riddling controler ACAI V4 allows to drive one or severals Gyropalette®.

Available in standard or multigroup Remote supervision

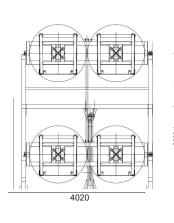
Exist in coffret or in cabinet shape

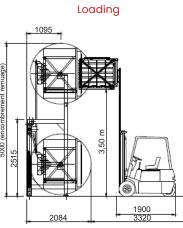


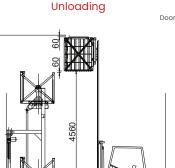


Create your own riddling programs with the Gyroprog[®] software (Windows[®] compatible). Once created, transfer the riddling program via a USB dongle in the Gyropalette[®] controller.

DIMENSIONS







Loading/unloading by forklift with a minimum capacity of 1 600 kg Door cage in level 1 and open cage in level 2

Doo	r cage in level 1 and automatic DEVICE	cage in le	evel 2
	Height	3874	3830
	Width	4020	4020
	Depth	1340	1340
	Depth with cage	1584	1524
	Depth with box	1882	1782
	RIDDLING		
	Height	4400	4400
	Depth	2200	2200
	HANDLING		
	Loading height	2800	2800
	Loading height + box	3791	3971
	Unloading height	2950	3709
	Unloading height + box	4300	5200
	LAYOUT		
	Aisle width	5500	5500

